AQA Physics

Transition from GCSE to A Level

Moving from GCSE Science to A Level can be a daunting leap. You'll be expected to remember a lot more facts, equations, and definitions, and you will need to learn new maths skills and develop confidence in applying what you already know to unfamiliar situations.

This worksheet aims to give you a head start by helping you:

- to pre-learn some useful knowledge from the first chapters of your A Level course
- understand and practice of some of the maths skills you'll need.

Learning objectives

After completing the worksheet you should be able to:

- define practical science key terms
- recall the answers to the retrieval questions
- perform maths skills including:
 - o unit conversions
 - o uncertainties
 - o using standard form and significant figures
 - resolving vectors
 - o rearranging equations
 - o equations of work, power, and efficiency

Retrieval questions

You need to be confident about the definitions of terms that describe measurements and results in A Level Physics.

Learn the answers to the questions below then cover the answers column with a piece of paper and write as many answers as you can. Check and repeat.

Practical science key terms

when it measures what it is supposed to be measuring
when it is close to the true value
when repeat measurements are consistent/agree closely with each other
how precise repeated measurements are when they are taken by the <i>same</i> person, using the <i>same</i> equipment, under the <i>same</i> conditions
how precise repeated measurements are when they are taken by <i>different</i> people, using <i>different</i> equipment
the interval within which the true value is expected to lie
the difference between a measured value and the true value
random error
a consistent difference between the measured values and true values
a measuring instrument gives a false reading when the true value should be zero
independent variable
a variable that is measured every time the independent variable is changed
a test in which only the independent variable is allowed to affect the dependent variable
variables that should be kept constant to avoid them affecting the dependent variable

Matter and radiation

Learn the answers to the questions below then cover the answers column with a piece of paper and write as many answers as you can. Check and repeat.

What is an atom made up of?	a positively charged nucleus containing protons and neutrons,
	surrounded by electrons
Define a <i>nucleon</i>	a proton or a neutron in the nucleus
What are the absolute charges of protons,	$+ 1.60 \times 10^{-19}$, 0, and $- 1.60 \times 10^{-19}$ coulombs (C) respectively
neutrons, and electrons?	
What are the relative charges of protons,	1, 0, and – 1 respectively (charge relative to proton)
neutrons, and electrons?	
What is the mass, in kilograms, of a proton, a	1.67×10 ⁻²⁷ , 1.67×10 ⁻²⁷ , and 9.11×10 ⁻³¹ kg respectively
neutron, and an electron?	
What are the relative masses of protons,	1, 1, and 0.0005 respectively (mass relative to proton)
neutrons, and electrons?	
What is the atomic number of an element?	the number of protons
Define an isotope	isotopes are atoms with the same number of protons and different
	numbers of neutrons
Write what <i>A</i> , <i>Z</i> and X stand for in isotope	A: the number of nucleons (protons + neutrons)
notation $\begin{pmatrix} A \\ Z \end{pmatrix}$?	Z: the number of protons
	X: the chemical symbol
Which term is used for each type of nucleus?	nuclide
How do you calculate specific charge?	charge divided by mass (for a charged particle)
What is the specific charge of a proton and an	9.58×10 ⁷ and 1.76×10 ¹¹ C kg ⁻¹ respectively
electron?	
Name the force that holds nuclei together	strong nuclear force
What is the range of the strong nuclear force?	from 0.5 to 3–4 femtometres (fm)
Name the three kinds of radiation	alpha, beta, and gamma
What particle is released in alpha radiation?	an alpha particle, which comprises two protons and two neutrons
Write the symbol of an alpha particle	$\frac{4}{2}\alpha$
What particle is released in beta radiation?	a fast-moving electron (a beta particle)
Write the symbol for a beta particle	$^{0}_{-1}\beta$
·	
Define gamma radiation	electromagnetic radiation emitted by an unstable nucleus
What particles make up everything in the	matter and antimatter
universe?	
Name the antimatter particles for electrons,	positron, antiproton, antineutron, and antineutrino respectively
protons, neutrons, and neutrinos	
What happens when corresponding matter and	they annihilate (destroy each other)
antimatter particles meet?	
List the seven main parts of the electromagnetic	radio waves, microwaves, infrared, visible, ultraviolet, X-rays,
spectrum from longest wavelength to shortest	gamma rays
Write the equation for calculating the wavelength	wavelength $(\lambda) = \frac{\text{speed of light } (c)}{\text{frequency } (f)}$
of electromagnetic radiation	frequency (f)
Define a photon	a packet of electromagnetic waves
What is the speed of light?	3.00×10 ⁸ m s ⁻¹
Write the equation for calculating photon energy	photon energy (E) = Planck constant (h) × frequency (f)
Name the four fundamental interactions	gravity, electromagnetic, weak nuclear, strong nuclear

© Oxford University Press 2019 http://www.oxfordsecondary.co.uk/acknowledgements

Maths skills

1 Measurements

1.1 Base and derived SI units

Units are defined so that, for example, every scientist who measures a mass in kilograms uses the same size for the kilogram and gets the same value for the mass. Scientific measurement depends on standard units – most are *Système International* (SI) units. Every measurement must give the unit to have any meaning. You should know the correct unit for physical quantities.

Base units

Physical quantity	Unit	Symbol	Physical quantity	Unit	Symbol
length	metre	m	electric current	ampere	A
mass	kilogram	kg	temperature difference	Kelvin	к
time	second	S	amount of substance	mole	mol

Derived units

Example:

speed = $\frac{\text{distance travelled}}{\text{time taken}}$

If a car travels 2 metres in 2 seconds:

speed = $\frac{2 \text{ metres}}{2 \text{ seconds}} = 1 \frac{m}{s} = 1 \text{m/s}$

This defines the SI unit of speed to be 1 metre per second (m/s), or 1 m s^{-1} (s⁻¹ = $\frac{1}{s}$).

Practice questions

1 Complete this table by filling in the missing units and symbols.

Physical quantity	Equation used to derive unit	Unit	Symbol and name (if there is one)
frequency	period ⁻¹	S ^{−1}	Hz, hertz
volume	length ³		_
density	mass ÷ volume		_
acceleration	velocity ÷ time		_
force	mass × acceleration		
work and energy	force × distance		

1.2 Significant figures

When you use a calculator to work out a numerical answer, you know that this often results in a large number of decimal places and, in most cases, the final few digits are 'not significant'. It is important to record your data and your answers to calculations to a reasonable number of significant figures. Too many and your answer is claiming an accuracy that it does not have, too few and you are not showing the precision and care required in scientific analysis.

Numbers to 3 significant figures (3 s.f.):

<u>3.62 25.4 271</u> 0.0<u>147</u> 0.<u>245</u> <u>394</u>00

(notice that the zeros before the figures and after the figures are *not* significant – they just show you how large the number is by the position of the decimal point).

Numbers to 3 significant figures where the zeros are significant:

<u>207</u> <u>405</u>0 <u>1.01</u> (any zeros between the other significant figures *are* significant).

Standard form numbers with 3 significant figures:

9.42×10⁻⁵ 1.56×10⁸

If the value you wanted to write to 3.s.f. was 590, then to show the zero was significant you would have to write:

590 (to 3.s.f.) or 5.90 × 10²

Practice questions

- **2** Give these measurements to 2 significant figures:
- **a** 19.47 m **b** 21.0 s **c** 1.673×10⁻²⁷ kg **d** 5 s
- 3 Use the equation:

resistance = $\frac{\text{potential difference}}{\text{ourrent}}$

current

to calculate the resistance of a circuit when the potential difference is 12 V and the current is 1.8 mA. Write your answer in $k\Omega$ to 3 s.f.

1.3 Uncertainties

When a physical quantity is measured there will always be a small difference between the measured value and the true value. How important the difference is depends on the size of the measurement and the size of the uncertainty, so it is important to know this information when using data.

There are several possible reasons for uncertainty in measurements, including the difficulty of taking the measurement and the resolution of the measuring instrument (i.e. the size of the scale divisions).

For example, a length of 6.5 m measured with great care using a 10 m tape measure marked in mm would have an uncertainty of 2 mm and would be recorded as 6.500 ± 0.002 m.

It is useful to quote these uncertainties as percentages.

For the above length, for example,

percentage uncertainty = $\frac{\text{uncertainty}}{\text{measurement}} \times 100$

percentage uncertainty = $\frac{0.002}{6.500}$ × 100% = 0.03%. The measurement is 6.500 m ± 0.03%.

Values may also be quoted with absolute error rather than percentage uncertainty, for example, if the 6.5 m length is measured with a 5% error,

the absolute error = $5/100 \times 6.5$ m = ± 0.325 m.

Practice questions

4 Give these measurements with the uncertainty shown as a percentage (to 1 significant figure):

a 5.7 \pm 0.1 cm **b** 450 \pm 2 kg **c** 10.60 \pm 0.05 s **d** 366 000 \pm 1000 J

5 Give these measurements with the error shown as an absolute value:

a 1200 W ± 10% **b** 330 000 Ω ± 0.5%

6 Identify the measurement with the smallest percentage error. Show your working. **A** 9 ± 5 mm **B** 26 ± 5 mm **C** 516 ± 5 mm **D** 1400 ± 5 mm

2 Standard form and prefixes

When describing the structure of the Universe you have to use very large numbers. There are billions of galaxies and their average separation is about a million light years (ly). The Big Bang theory says that the Universe began expanding about 14 billion years ago. The Sun formed about 5 billion years ago. These numbers and larger numbers can be expressed in standard form and by using prefixes.

2.1 Standard form for large numbers

In standard form, the number is written with one digit in front of the decimal point and multiplied by the appropriate power of 10. For example:

- The diameter of the Earth, for example, is 13 000 km.
 13 000 km = 1.3 × 10 000 km = 1.3×10⁴ km.
- The distance to the Andromeda galaxy is 2 200 000 light years = 2.2 × 1 000 000 ly = 2.2×10⁶ ly.

2.2 Prefixes for large numbers

Prefixes are used with SI units (see Topic 1.1) when the value is very large or very small. They can be used instead of writing the number in standard form. For example:

- A kilowatt (1 kW) is a thousand watts, that is 1000 W or 10³ W.
- A megawatt (1 MW) is a million watts, that is 1 000 000 W or 10⁶ W.
- A gigawatt (1 GW) is a billion watts, that is 1 000 000 000 W or 10⁹ W.

Prefix	Symbol	Value	Prefix	Symbol	Value
kilo	k	10 ³	giga	G	10 ⁹
mega	М	10 ⁶	tera	Т	10 ¹²

AQA Physics

For example, Gansu Wind Farm in China has an output of 6.8×10⁹ W. This can be written as 6800 MW or 6.8 GW.

Practice questions

- **1** Give these measurements in standard form:
- **a** 1350 W **b** 130 000 Pa **c** 696 × 10⁶ s **d** 0.176 × 10¹² C kg⁻¹
- 2 The latent heat of vaporisation of water is 2 260 000 J/kg. Write this in:
- a J/g b kJ/kg c MJ/kg

2.3 Standard form and prefixes for small numbers

At the other end of the scale, the diameter of an atom is about a tenth of a billionth of a metre. The particles that make up an atomic nucleus are much smaller. These measurements are represented using negative powers of ten and more prefixes. For example:

- The charge on an electron = 1.6×10^{-19} C.
- The mass of a neutron = 0.01675×10^{-25} kg = 1.675×10^{-27} kg (the decimal point has moved 2 places to the right).
- There are a billion nanometres in a metre, that is 1 000 000 000 nm = 1 m.
- There are a million micrometres in a metre, that is $1\,000\,000\,\mu\text{m} = 1\,\text{m}$.

Prefix	Symbol	Value	Prefix	Symbol	Value
centi	с	10 ⁻²	nano	n	10 ⁻⁹
milli	m	10 ⁻³	pico	р	10 ⁻¹²
micro	μ	10 ⁻⁶	femto	f	10 ⁻¹⁵

Practice questions

- Give these measurements in standard form:
 a 0.0025 m
 b 160 × 10⁻¹⁷ m
 c 0.01 × 10⁻⁶ J
 d 0.005 × 10⁶ m
 e 0.00062 × 10³ N
- 4 Write the measurements for question 3a, c, and d above using suitable prefixes.
- 5 Write the following measurements using suitable prefixes.
 - **a** a microwave wavelength = 0.009 m
 - **b** a wavelength of infrared = 1×10^{-5} m
 - **c** a wavelength of blue light = 4.7×10^{-7} m

2.4 Powers of ten

When multiplying powers of ten, you must *add* the indices.

So $100 \times 1000 = 100\ 000$ is the same as $10^2 \times 10^3 = 10^{2+3} = 10^5$

When dividing powers of ten, you must *subtract* the indices.

So
$$\frac{100}{1000} = \frac{1}{10} = 10^{-1}$$
 is the same as $\frac{10^2}{10^3} = 10^{2-3} = 10^{-1}$

But you can only do this when the numbers with the indices are the same.

So $10^2 \times 2^3 = 100 \times 8 = 800$

AQA Physics

And you can't do this when adding or subtracting.

 $10^2 + 10^3 = 100 + 1000 = 1100$ $10^2 - 10^3 = 100 - 1000 = -900$

Remember: You can only add and subtract the indices when you are multiplying or dividing the numbers, not adding or subtracting them.

Practice questions

6 Calculate the following values - read the questions very carefully!

a 20⁶ + 10⁻³ **b** 10² - 10⁻² **c** 2³ × 10²

- **d** 10⁵ ÷ 10²
- 7 The speed of light is 3.0×10^8 m s⁻¹. Use the equation $v = f\lambda$ (where λ is wavelength) to calculate the frequency of:

a ultraviolet, wavelength 3.0×10⁻⁷ m

b radio waves, wavelength 1000 m

c X-rays, wavelength 1.0×10⁻¹⁰ m.

3 Resolving vectors

3.1 Vectors and scalars

Vectors have a magnitude (size) and a direction. Directions can be given as points of the compass, angles or words such as forwards, left or right. For example, 30 mph east and 50 km/h north-west are velocities.

Scalars have a magnitude, but no direction. For example, 10 m/s is a speed.

Practice questions

- 1 State whether each of these terms is a vector quantity or a scalar quantity: density, temperature, electrical resistance, energy, field strength, force, friction, frequency, mass, momentum, power, voltage, volume, weight, work done.
- 2 For the following data, state whether each is a vector or a scalar: 3 ms⁻¹, +20 ms⁻¹, 100 m NE, 50 km, −5 cm, 10 km S 30° W, 3 × 10⁸ ms⁻¹ upwards, 273 °C, 50 kg, 3 A.

3.2 Drawing vectors

Vectors are shown on drawings by a straight arrow. The arrow starts from the point where the vector is acting and shows its direction. The length of the vector represents the magnitude.

When you add vectors, for example two velocities or three forces, you must take the direction into account.

The combined effect of the vectors is called the resultant.

AQA Physics

GCSE → A Level transition student worksheet

This diagram shows that walking 3 m from A to B and then turning through 30° and walking 2 m to C has the same effect as walking directly from A to C. AC is the resultant vector, denoted by the double arrowhead.

A careful drawing of a scale diagram allows us to measure these. Notice that <u>if the</u> vectors are combined by drawing them in the opposite order, AD and DC, these are the other two sides of the parallelogram and give the same resultant.

Practice question

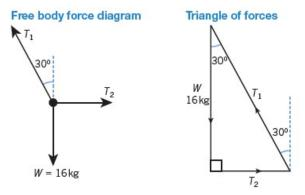
3 Two tractors are pulling a log across a field. Tractor 1 is pulling north with force 1 = 5 kN and tractor 2 is pulling east with force 2 = 12 kN. By scale drawing, determine the resultant force.

3.3 Free body force diagrams

To combine forces, you can draw a similar diagram to the one above, where the lengths of the sides represent the magnitude of the force (e.g., 30 N and 20 N). The third side of the triangle shows us the magnitude and direction of the resultant force.

When solving problems, start by drawing a free body force diagram. The object is a small dot and the forces are shown as arrows that start on the dot and are drawn in the direction of the force. They don't have to be to scale, but it helps if the larger forces are shown to be larger. Look at this example.

A 16 kg mass is suspended from a hook in the ceiling and pulled to one side with a rope, as shown on the right. Sketch a free body force diagram for the mass and draw a triangle of forces.

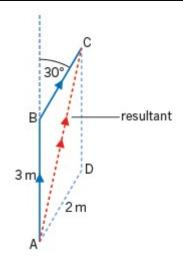


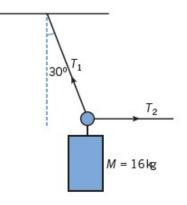
Notice that each force starts from where the previous one ended and they join up to form a triangle with no resultant because the mass is in equilibrium (balanced).

Practice questions

- 4 Sketch a free body force diagram for the lamp (**Figure 1**, below) and draw a triangle of forces.
- 5 There are three forces on the jib of a tower crane (**Figure 2**, below). The tension in the cable *T*, the weight *W*, and a third force *P* acting at X.

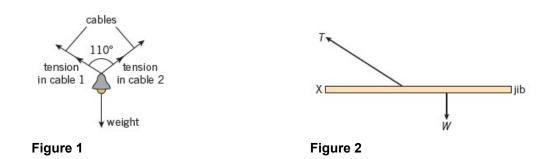
The crane is in equilibrium. Sketch the triangle of forces.





AQA Physics

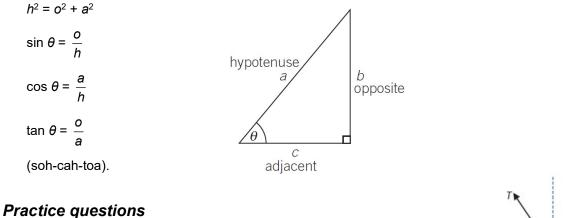
$\begin{array}{l} \textbf{GCSE} \rightarrow \textbf{A Level transition} \\ \textbf{student worksheet} \end{array}$



3.4 Calculating resultants

When two forces are acting at right angles, the resultant can be calculated using Pythagoras's theorem and the trig functions: sine, cosine, and tangent.

For a right-angled triangle as shown:



6 Figure 3 shows three forces in equilibrium.

Draw a triangle of forces to find T and α .

7 Find the resultant force for the following pairs of forces at right angles to each other:

a 3.0 N and 4.0 N **b** 5.0 N and 12.0 N

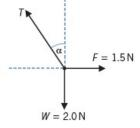


Figure 3

4 Rearranging equations

Sometimes you will need to rearrange an equation to calculate the answer to a question. For example, if you want to calculate the resistance R, the equation:

potential difference (V) = current (A) × resistance (Ω) or V = I R

must be rearranged to make *R* the subject of the equation:

$$R = \frac{V}{I}$$

When you are solving a problem:

- Write down the values you know and the ones you want to calculate.
- you can rearrange the equation first, and then substitute the values or
- substitute the values and then rearrange the equation

AQA Physics

4.1 Substitute and rearrange

A student throws a ball vertically upwards at 5 m s⁻¹. When it comes down, she catches it at the same point. Calculate how high it goes.

step 1: Known values are:

- initial velocity $u = 5.0 \text{ m s}^{-1}$
- final velocity *v* = 0 (you know this because as it rises it will slow down, until it comes to a stop, and then it will start falling downwards)
- acceleration $a = g = -9.81 \text{ m s}^{-2}$
- distance *s* = ?

Step 2: Equation:

 $(final velocity)^2 - (initial velocity)^2 = 2 \times acceleration \times distance$

or $v^2 - u^2 = 2 \times g \times s$

Substituting: $(0)^2 - (5.0 \text{ m s}^{-1})^2 = 2 \times -9.81 \text{ m s}^{-2} \times s$

0 - 25 = 2 × -9.81 × s

Step 3: Rearranging:

-19.62 s = -25

$$s = \frac{-25}{-19.62} = 1.27 \text{ m} = 1.3 \text{ m} (2 \text{ s.f.})$$

Practice questions

- **1** The potential difference across a resistor is 12 V and the current through it is 0.25 A. Calculate its resistance.
- 2 Red light has a wavelength of 650 nm. Calculate its frequency. Write your answer in standard form.

(Speed of light = $3.0 \times 10^8 \text{ m s}^{-1}$)

4.2 Rearrange and substitute

A 57 kg block falls from a height of 68 m. By considering the energy transferred, calculate its speed when it reaches the ground.

(Gravitational field strength = 10 N kg⁻¹)

Step 1: m = 57 kg h = 68 m g = 10 N kg⁻¹ v = ?

Step 2: There are three equations:

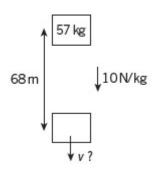
PE = mgh KE gained = PE lost KE = 0.5 mv^2

Step 3: Rearrange the equations before substituting into it.

As KE gained = PE lost, $m g h = 0.5 m v^2$

You want to find *v*. Divide both sides of the equation by 0.5 *m*:

$$\frac{mgh}{0.5m} = \frac{0.5mv^2}{0.5m}$$
$$2 g h = v^2$$



AQA Physics

To get v, take the square root of both sides: $v = \sqrt{2gh}$

Step 4: Substitute into the equation:

$$v = \sqrt{2 \times 10 \times 68$$

 $v = \sqrt{1360} = 37 \text{ m s}^{-1}$

Practice question

3 Calculate the specific latent heat of fusion for water from this data:

 4.03×10^4 J of energy melted 120 g of ice.

Use the equation:

thermal energy for a change in state (J) = mass (kg) × specific latent heat (J kg⁻¹) Give your answer in J kg⁻¹ in standard form.

5 Work done, power, and efficiency

5.1 Work done

Work is done when energy is transferred. Work is done when a force makes something move. If work is done *by* an object its energy decreases and if work is done *on* an object its energy increases.

work done = energy transferred = force × distance

Work and energy are measured in joules (J) and are scalar quantities (see Topic 3.1).

Practice question

- 1 Calculate the work done when the resultant force on a car is 22 kN and it travels 2.0 km.
- 2 Calculate the distance travelled when 62.5 kJ of work is done applying a force of 500 N to an object.

5.2 Power

Power is the rate of work done.

It is measured in watts (W) where 1 watt = 1 joule per second.

power = $\frac{\text{energy transferred}}{\text{time taken}}$ or power = $\frac{\text{work done}}{\text{time taken}}$

 $P = \Delta W / \Delta t$ Δ is the symbol 'delta' and is used to mean a 'change in'

Look at this worked example, which uses the equation for potential energy gained.

A motor lifts a mass *m* of 12 kg through a height Δh of 25 m in 6.0 s.

Gravitational potential energy gained:

 $\Delta PE = mg\Delta h = (12 \text{ kg}) \times (9.81 \text{ m s}^{-2}) \times (25 \text{ m}) = 2943 \text{ J}$

AQA Physics

Power = $\frac{2943 \text{ J}}{6.0 \text{ s}}$ = 490 W (2 s.f.)

Practice questions

- 3 Calculate the power of a crane motor that lifts a weight of 260 000 N through 25 m in 48 s.
- 4 A motor rated at 8.0 kW lifts a 2500 N load 15 m in 5.0 s. Calculate the output power.

5.3 Efficiency

Whenever work is done, energy is transferred and some energy is transferred to other forms, for example, heat or sound. The efficiency is a measure of how much of the energy is transferred usefully.

Efficiency is a ratio and is given as a decimal fraction between 0 (all the energy is wasted) and 1 (all the energy is usefully transferred) or as a percentage between 0 and 100%. It is not possible for anything to be 100% efficient: some energy is always lost to the surroundings.

Efficiency = $\frac{\text{useful energy output}}{\text{total energy input}}$ or Efficiency = $\frac{\text{useful power output}}{\text{total power input}}$

(multiply by 100% for a percentage)

Look at this worked example.

A thermal power station uses 11 600 kWh of energy from fuel to generate electricity. A total of 4500 kWh of energy is output as electricity. Calculate the percentage of energy 'wasted' (dissipated in heating the surroundings).

You must calculate the energy wasted using the value for useful energy output:

percentage energy wasted = (total energy input - energy output as electricity) total energy input

percentage energy wasted = $\frac{(11600 - 4500)}{11600} \times 100 = 61.2\% = 61\%$ (2 s.f.)

Practice questions

- **5** Calculate the percentage efficiency of a motor that does 8400 J of work to lift a load. The electrical energy supplied is 11 200 J.
- **6** An 850 W microwave oven has a power consumption of 1.2 kW. Calculate the efficiency, as a percentage.
- 7 Use your answer to question 4 above to calculate the percentage efficiency of the motor. (The motor, rated at 8.0 kW, lifts a 2500 N load 15 m in 5.0 s.)
- 8 Determine the time it takes for a 92% efficient 55 W electric motor take to lift a 15 N weight 2.5 m.